



> WELCOME < PACKAGE



## and be WELCOME

to the Nestlé family!

The purpose of this guide is to enhance your onboarding experience with Nestlé, this is why we made sure to include all that you need to know in order to familiarize yourself with our offices along with what to expect during your first day with us.











Joining date



Working Hours



Canteen



Building Information



Floor Maps



Office Areas



Parking & Transportation



Safety Brief



Dress code





## YOUR FIRST DAYS

At Nestlé

Getting acquainted with how everything works might be overwhelming at first. So the next few pages will give you insights to your first few days with Nestlé

Remember, you can always reach out to a coworker or to HR if you are unsure about anything.

First Day







WHAT	OFFICE TOUR	SECURITY & SAFETY	HYGIENE & QUALITY
BY WHO	Buddy	Security and Safety Manager	Factory Hygienist
DURATION	30 mins	30 mins	60 mins
LOCATION	NME HO, Countries and Factories	NME HO, Countries and Factories	Factories
DETAILS	A tour to show the new hire the company premises	An overview about the key safety and security messages that all employees need to be aware of	An overview about the key hygiene messages that factory employees need to be aware of



#### **Induction Day**



the Company





WHAT	WELCOME AND OPENING SESSION	INTRODUCTION TO THE BUSINESS	HR SESSION
BY WHO	Nim Com Member, Country Manager, General Business Manager or Factory Manager	Brand Representatives	HR
DURATION	30 mins	15 mins per brand	45 mins
LOCATION	NME HO, Countries and Factories	NME HO, and Countries	NME HO, Countries and Factories
DETAILS	An opening session to welcome new hires to Nestlé and provide them with an overview about	An introductory session about the different brands and businesses at Nestlé	Introduction session to HR structure and services that would benefit a new hire

#### **Induction Day**







WHAT	CORPORATE PRESENTATION	IT END USER SECURITY	COMPLIANCE AND LEGAL PRESENTATION
BY WHO	HR	IT	Legal Team and HR
DURATION	45 mins	30 mins	45 mins
LOCATION	NME HO, Countries and Factories	NME HO, Countries and Factories	NME HO, Countries and Factories
DETAILS	Introduction to Nestlé purpose, values, history and brands	Introduction session to IT structure and services and security information that is essential for the new hire	Introduction session to the Nestlé Corporate Business Principles and key legal guidelines



#### **During the First Month**



**Onboarding Goals** 





WHAT	MY PERFORMANCE AND DEVELOPMENT	SALES AND MARKET VISIT	FACTORY VISIT
BY WHO	Line Manager	Sales Function	Overview by Plant Manager Technical areas by SME
DURATION	60 mins	Half Day	Half Day
LOCATION	NME HO, Countries and Factories	Countries	UAE and Iran
DETAILS	A 1 to 1 session explaining to new hires the Nestlé performance and develop- ment plans, the Nestlé Leadership Framework (NLF) and setting their own	A half day tour exposing new hires to the Nestle products and their dynamics in the market	Plant Overview Food Quality and Safety Production Line

## WORKING HOURS

#### - Time Tracking:

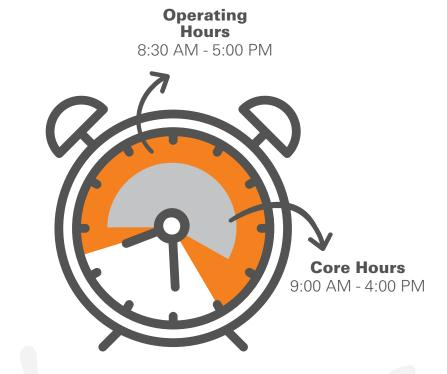
Our office is a time tracking free environment.

#### - Operating Hours:

Flexible in alignment with your Line Manager 8:30 AM - 5:00 PM

#### - Core Hours:

Those are the hours require your presence in the office.
9:00 AM - 4:00 PM





## CANTEEN

#### **Cashless System**

The canteen follows a cashless system card. Activate your employee ID to be able to use it with these 3 easy steps:







Receive account activation confirmation from Abela & Co.



Top up your Employee ID at the Kiosk in the canteen or online

#### **Menu Options**





Buffet



Grab n Go Salads

Nestlé Middle East provides a 13 AED subsidy on Full Buffet option





# EXPLORE OUR OFFICES

Everything you need to know about the building and offices is in this segment.

You can familiarize yourself with the address, floor maps and the designation of certain areas and what they are for.

## BUILDING INFORMATION

Nestlé Middle East FZE

Dubai South HQ Building 2nd and 3rd Floor

Near. New Al Maktoum International Airport Dubai Logistic City,

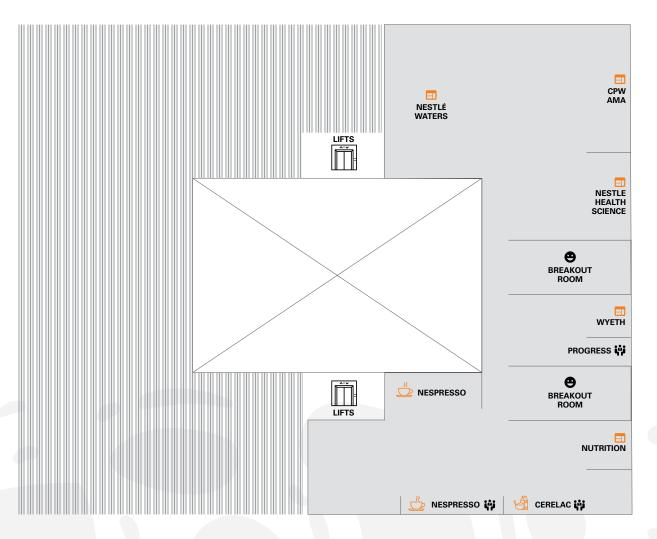
Jebel Ali – Dubai, P.O. Box 17327

TEL: +971 4 8838 000



## FLOOR MAPS

#### Second Floor Map



Nestlé's values are rooted in respect. This includes respect for ourselves and others, and this is clearly visible in our open space culture which is our business philosophy and commitment to openness, transparency and collaboration.

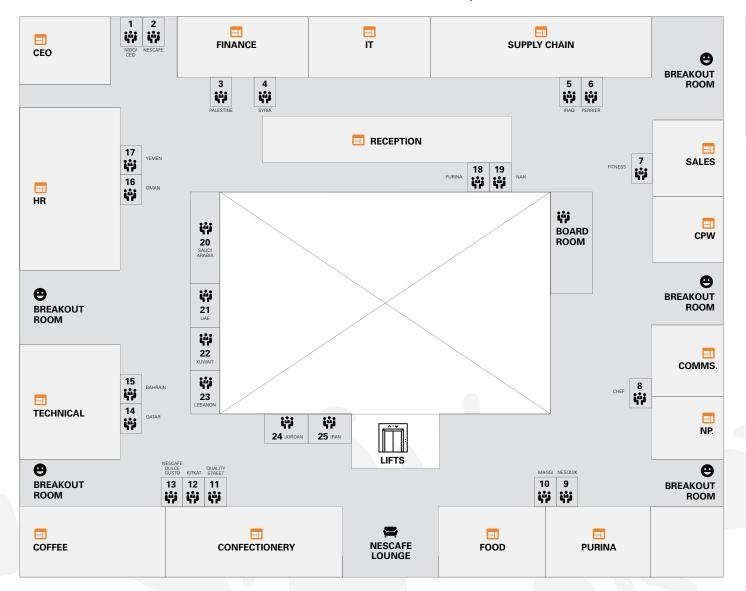
#### Legend:

- Department
- Break
- Meeting Room
- Not part of the Floor Map



## FLOOR MAPS

#### Third Floor Map



#### Legend:

- Department
- Break
- Meeting Room

## OFFICE AREAS



#### **Phone Booths**

- Can be used to take phone calls in privacy without disturbing other employees
- Can be used for a period of concentrated work.



#### Breastfeeding Rooms

 To help support our working mothers, we have a breastfeeding room available in our office



#### **Breakout Rooms**

- Can be used to take phone calls in privacy without disturbing other employees
- Can be used for Informal one-on-one meetings



#### **Pantries**

- Snacks or coffee
- No hot meals as they are not designed for it





 There are a number of meeting rooms available in the office. You can book them through Outlook calendar





## GENERAL INFORMATION

The below sections are some information that are good general knowledge to keep in mind when working here at Nestle.

## PARKING & TRANSPORTATION



#### **Basement Parking**

- Free Access
- Parking spaces are not assigned, except "reserved parking" spaces.
- For safety reasons,
   remember to reverse
   park your car at all times



#### **Parking Spaces**

- Parking spaces in front of the building are designated for visitors of Nestle only.



#### **Shuttles**

- Bus services are available to employees at their own expense.



## SAFETY BRIEF



Take care of yourself and others



If you see something, say something



Follow the walkways



Drivers & passengers must wear seat belts



Comply with the speed limits



Always use handrails on stairways



## SAFETY BRIEF



Clean & organized workplace is a safe workplace



Never overload electrical sockets & leave loose wires



Protect & save the environment. Don't waste resources



Use helmet with chin strip on motor bike



Never use cell phone while driving & walking



Don't bend your back while lifting



## DRESS CODE

OFFICE-BASED WOMEN AND MEN

COTTON T-SHIRTS



DENIM JEANS



LOAFERS



**SNEAKERS** 



FLIP FLOPS



RUNNING SHOES



SHORTS



- **X** RIPPED JEANS
- \* TRACKSUIT PANTS/ACTIVEWEAR



## DRESS CODE

OFFICE-BASED **MEN** 

**THAWB** 



COLLARD SHIRTS



COTTON T-SHIRTS



POLO T-SHIRTS



INAPPROPRIATE SYMBOLS



TANK TOPS





## DRESS CODE

OFFICE-BASED **WOMEN** 

SLEEVELESS TANK TOPS



**DRESSES** 



SKIRTS



SANDALS (with back ankle strap)



MINI SKIRTS



TANK TOPS (spaghetti strap)



**CROP TOPS** 



- **X** BACKLESS SHIRTS
- X YOGA PANTS/LEGGING



## A WARM WELCOME TO THE NEST!



